# Appendix G Air Quality Monitoring Results

### 24-hour TSP Monitoring Results at Station E-A14a (Block B, Merit Industrial Centre)

	Weather	Air	Atmospheric	Flow Rate (m³/min.)		Av. flow	Total vol.	I. Filter Weight (g)		Particulate	Elapse Time		Sampling	Conc.
Date	Condition	Temp. (°C)	Pressure (hPa)	Initial	Final	(m³/min)	(m <sup>3</sup> )	Initial	Final	weight(g)	Initial	Final	Time(hrs.)	(µg/m³)
2-Jun-21	Cloudy	28.3	1006.9	1.34	1.34	1.34	1925.3	2.6668	2.7013	0.0345	11274.34	11298.34	24.00	17.9
8-Jun-21	Sunny	29.3	1008.0	1.34	1.34	1.34	1925.3	2.6607	2.7274	0.0667	11298.34	11322.34	24.00	34.6
12-Jun-21	Sunny	27.7	1007.5	1.34	1.34	1.34	1925.3	2.6842	2.7504	0.0662	11322.34	11346.34	24.00	34.4
18-Jun-21	Sunny	30.6	1006.9	1.34	1.34	1.34	1925.3	2.6984	2.7640	0.0656	11346.34	11370.34	24.00	34.1
24-Jun-21	Sunny	26.0	1006.0	1.34	1.34	1.34	1925.3	2.6905	2.7190	0.0285	11370.34	11394.34	24.00	14.8
29-Jun-21	Fine	29.6	1005.2	1.34	1.34	1.34	1925.3	2.6848	2.7528	0.0680	11394.34	11418.34	24.00	35.3
													Average	28.5
													Minimum	14.8
													Maximum	35.3

## Appendix G Air Quality Monitoring Results

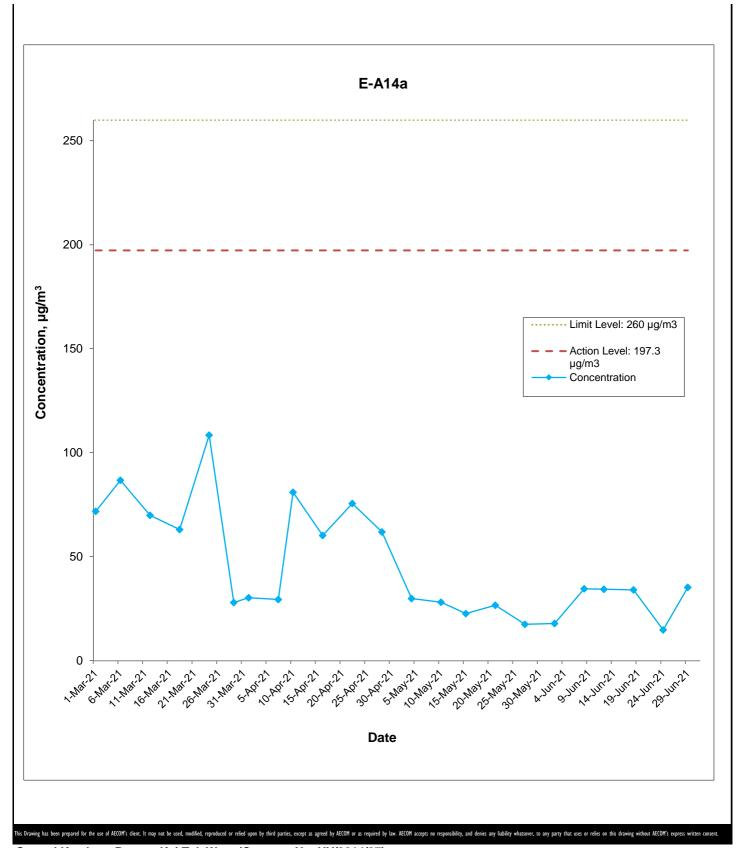
#### 1-hour TSP Monitoring Results at Station E-A14a (Block B, Merit Industrial Centre)

Date	Start Time (hh:mm)	Weather Condition	1st Hour Conc. (µg/m³)	2nd Hour Conc. (µg/m³)	3rd Hour Conc. (µg/m³)
2-Jun-21	13:30	Cloudy	61.7	62.7	63.8
8-Jun-21	13:30	Sunny	60.4	62.8	65.1
12-Jun-21	14:15	Sunny	63.6	63.1	61.9
18-Jun-21	14:35	Sunny	53.3	54.1	52.4
24-Jun-21	9:45	Sunny	61.7	62.3	62.0
29-Jun-21	13:30	Cloudy	58.9	58.6	59.0
				Λ	00.4

Average 60.4

Min 52.4

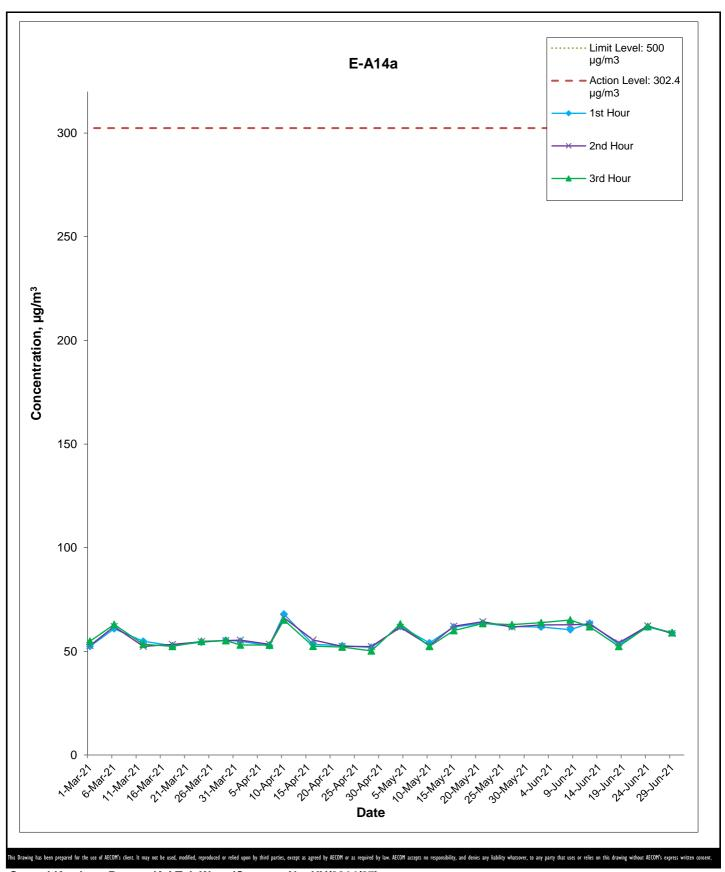
Max 65.1



Central Kowloon Route - Kai Tak West (Contract No. HY/2014/07)



Date: July 2021 Appendix G



Central Kowloon Route - Kai Tak West (Contract No. HY/2014/07)

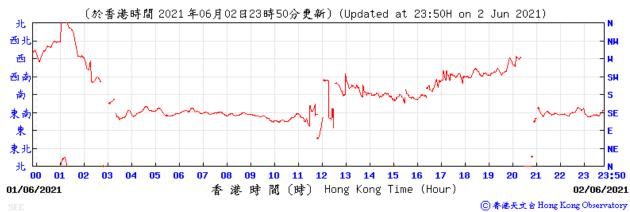


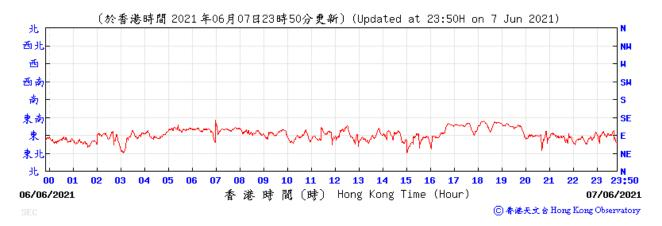
Graphical Presentation of Impact 1-hour TSP Monitoring Results

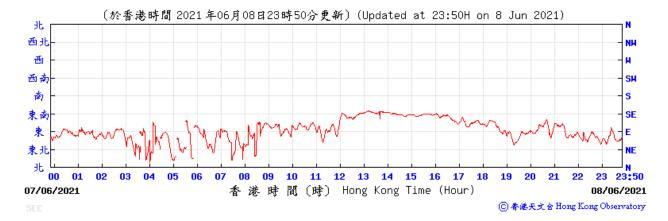
Date: July 2021 Appendix G

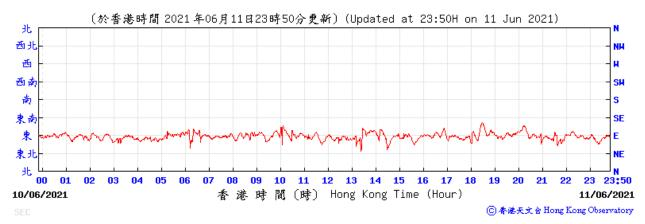
#### Data of Wind Direction Extracted from Kai Tak Wind Station of the Hong Kong Observatory





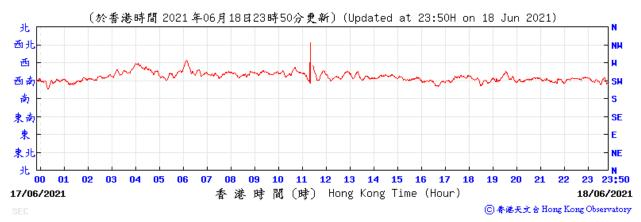


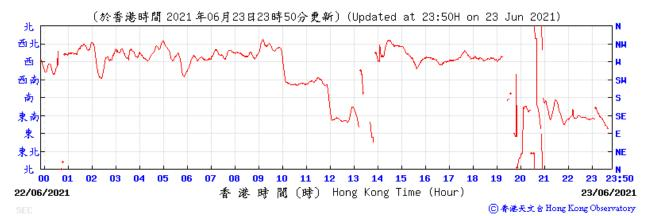


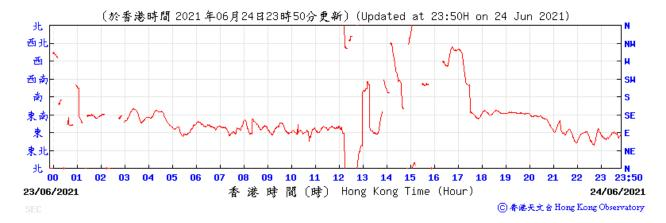


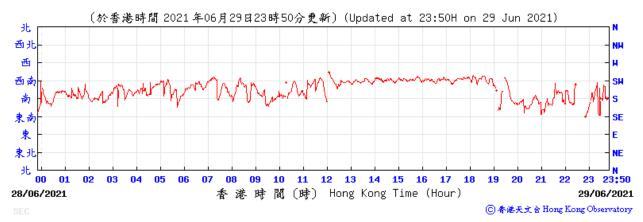


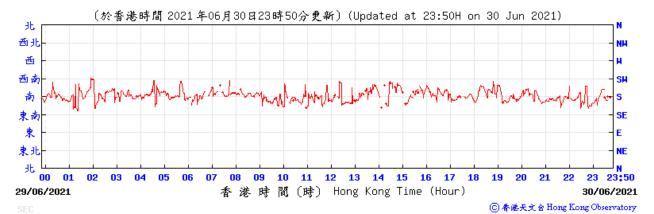












#### Data of Wind Speed Extracted from Kai Tak Wind Station of the Hong Kong Observatory



